Action Plan for Learning



School Name: Porter Elementary School

School Context: please see just below

School Goal: Social Emotional Learning

School Year: 2018-2019

School Context:

Welcome to Ecole Porter Street School, where we strive to create a caring, respectful community of learners in Kindergarten through Grade 5.

We offer balanced educational programs including Academics, Library, Fine Arts, Learning Assistance, EAL and Athletics in both English and French Immersion.

Our PAC provides many during and after school activities which include: Km Club, Lasermaster, places des arts; Moresports; Mad Science; Hip Hop Dance; Young Performers Workshop; Theatrix; Bricks4Kidz; Fruit and Veggie Program; Milk Program; Hot Lunches; PJ/Movie Nights; and extra food for students who are in need.

Our students are a diverse group from a diverse catchment area. We do all we can to encourage the development of each child. By providing fun, positive learning experiences that are inclusive and supportive of all students, we help them to engage in their own learning and to set goals for academic, social and physical achievement.

Porter is located steps away from Como Lake and near major transportation links.

With a current population of about 380 students, it is one of the district's larger elementary schools.

Constructed in the early 1960's, Ecole Porter Street School is a large, single-level facility on spacious, open property. The school has a grass field and a large all-weather field that is lit at night and is used by community athletic groups. The school also has two large playground areas with new play structures.

Goal / InquiryStudent learning

To learn Self-Regulated Learning (SRL) tools and strategies to teach students so they can better regulate their emotions in order to increase student achievement across all areas of the curriculum.

Rationale

1-3 reasons for choosing goal

We believe and know that a child who is self-aware and has a 'toolkit' of self-regulation strategies is more calm, secure, alert and engaged. This contributes to a happier and more successful student as well as a well-functioning classroom and school.

The Porter Staff has, the last several years, noticed a growing number of students who:

- o are unable to recognize their emotions and the influence their emotions have on their behaviour and attitude
- o are unable to self-regulate or have great difficulty doing so resulting in significant difficulties remaining alert and engaged
- are struggling with anxiety

References and sources to support actions

- Self-Regulation Resources SD43 Learning Services website
- The Ruler Approach with Miriam Miller
- The Zones of Regulation
- <u>Collaborative for Academic, Social, Emotional Learning (CASEL Success in School.</u> Skills for Life.)
- The Heart and Mind Index
- The Whole Brain Child & other resources by Siegel and Bryson

Planned Actions

Continuing practices working well (1-3)

- What will we do differently? (1-3)
- How will we provide for staff development and collaboration?
- How will we involve parents?
- How will we involve students?
- How will we monitor progress and adjust actions?

The Journey Continues...

2015 April:

 Porter Street staff unanimously voted to change our APL goal from Reading Comprehension to Social-Emotional Learning

2016-2017 Highlights:

- Fri Sept 25 ProD: afternoon workshop with Miriam Miller; explored definition of SEL and CASEL Social and Emotional Core Competencies
- Identified SEL Core Competencies of Self-Management and Self-Awareness as specific areas we would like to focus on for 2015/2016 and beyond
- 2016 January: What is Social-Emotional Learning? A Parent Information Evening with Miriam Miller

What is Social-Emotional Learning? How and why is it important with respect to student learning? What impact does SEL have on student-achievement? How and why is SEL important in our lives? What and how can teachers/schools do to teach and weave SEL into our daily practice? These are some of the questions our staff is asking

- 2016 May:
 - first implementation of school-based created assessment, APL SEL 2016
 Spring SRL Assessment (May 2016)
 - We adapted from the Dalai Lama Centre for Peace and Education.
 http://www.dalailamacentre.org
 The Heart and Mind Index draws upon work done by the University of British Columbia's Early Developmental Instrument (EDI). The Heart and Mind Index extracts themes from the EDI to create specific descriptors around Social Emotional Learning.
 - Our staff have taken the domain of Alert and Engaged and adapted this domain with CASEL's Self-Management to create a rubric each K – 5 teacher has completed for each student in their class
 - In addition, our staff have taken the domain of Calm and Secure and adapted this domain with CASEL's Self-Awareness to create a rubric each K 5 teacher has completed for each student in their class

2016-2017 & 2017-2018 Highlights:

Continued with:

- monthly assemblies will have a portion dedicated to Alert and Engaged and/or Calm and Secure
- Staff Meetings will have a portion of time dedicated to activities and/or discussions
- Collaboration Time provided
- after-school meeting time will be scheduled for those interested staff to review, discuss, share and plan
- daily Morning PA Announcement inclusion of SEL Messages
 - Introduction of School Goal Self-Regulated Learning
 - Calming Strategies
 - Core Competencies
 - Impulse Control Strategies
 - Anger Control Strategies
 - Optimism
 - o visual reminders on bulletin boards
 - encourage teachers to be trained with RULER; a number of us have completed this training
 - each enrolling teacher and our LST have committed to learning about and implementing one or more SRL strategies on an ongoing year-round basis
 - Examples include:
 - Zones of Regulation
 - How fast is your motor running?
 - Classroom Design
 - Proprioceptive Strategies
 - Fidget materials
 - Creation of SRL Toolbox

Our staff has just completed our May 2018 SEL assessment; we will be reviewing and discussing the results next Fall 2018; we will discuss our results in each of the six domains; we will discuss next steps (adjusting our practice)

Documentation of learning

Key evidence of change

- How did your actions make a difference?
- Choose 1-3 pieces of evidence to demonstrate the impact your actions have had on student learning to meet your goal.
- Documentation could include video, survey results, performance standard data, anecdotal evidence, work samples, etc.

Documentation of Learning:

How did your actions make a difference?

- Staff just completed our third annual APL SEL Spring SRL Assessment (May 2018)
 - Staff time and focus this past 2017-2018 school year was on the new curriculum, new reporting template, student self-assessments and, therefore, continuing with what we established for our 2016-2017 APL
 - This data will, hopefully, indicate what type of difference we are making

Choose 1-3 pieces of evidence to demonstrate the impact your actions have had on student learning to meet your goal.

- 1. Year-end Spring assessment
- 2. Work samples
- 3. Photos/video

School Community Engagement Process

- How did you engage parents, teachers, students & support staff in developing your APL?
- How did you share your APL goals with parents, teachers, students & support staff?

Parents: updates at PAC Meetings, newsletters and websites, bulletin boards (photo evidence; language of; examples of strategies in a student's 'tool kit'

Teachers and Support Staff: ProD, Collaboration Time, Staff Meetings, after school meetings, district workshops and in-service

Students: adding to a student's SRL *tool kit*; photo-evidence of students using SRL strategies; students presenting at assemblies

Reflection Highlights

- Where are we now?
- What are some patterns emerging?
- What surprised you?
- What conclusions / inferences might you draw?
- How does this inform potential next steps?

2018 May SEL Assessment Administrated

RESULTS:

Where are we now?

- another wonderful and productive year
- completed third year with focus on: Self-Awareness (Calm and Secure) and Self-Management (Alert and Engaged)
- Assessment tool established (see attached rubric)
 - APL SEL Spring SRL Assessment (May 2018)
 - Assessing Self-Awareness / Calm and Secure Rating Scale
 - Assessing Self-Management / Alert and Engaged Rating Scale

Results:

What are some patterns emerging?

- APL SEL Spring SRL Assessment (May 2018) results just below
- this is our third year of SEL data collected; we will review data of the last three yearend assessments in the Fall 2018
- With respect to:
 - Assessing Self-Awareness / Calm and Secure
 - Assessing Self-Management / Alert and Engaged

we do, however, want to decrease the percentage of students UNABLE and SOMETIMES ABLE and increase the percentage of students USUALLY ABLE and CONSISTENTLY AND INDEPENDENTLY ABLE

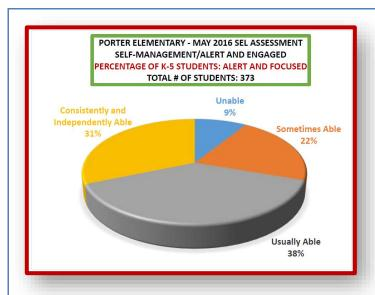
We want to further explore / we wonder:

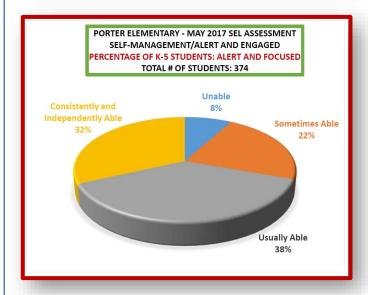
- What school-wide activities can we adopt to help teachers help students to better self-regulate?
- Held-over for 2018-2019

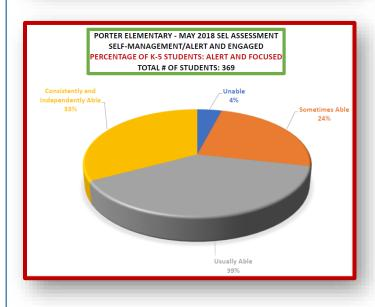
Academic Reflections:

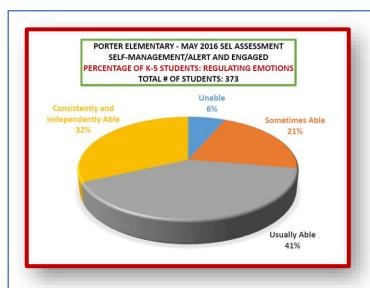
- We look forward to our Spring 2019 Year-End SEL Assessment
- We may implement a mid-year SEL assessment (still 'on the table')

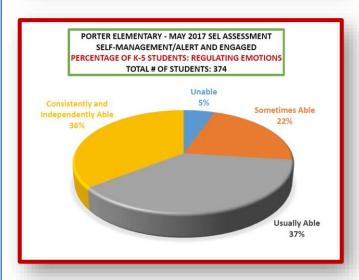
*please see next several pages

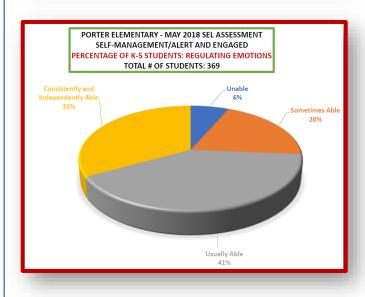


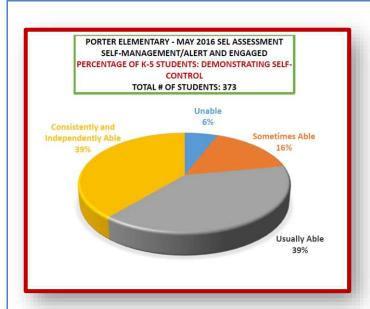


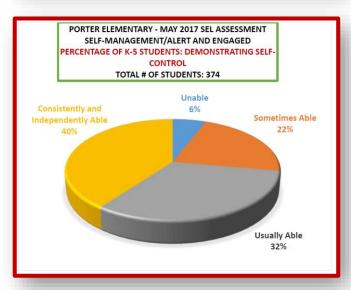


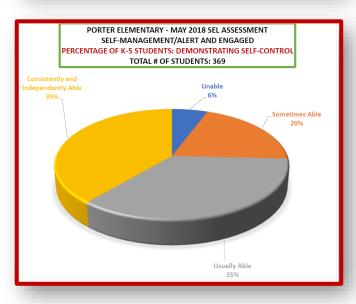


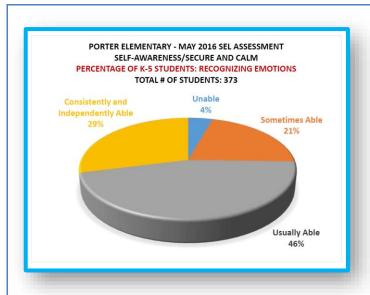


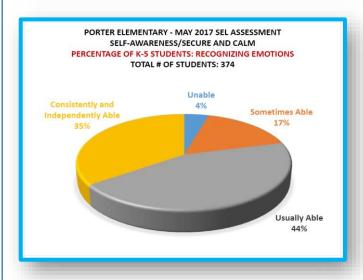


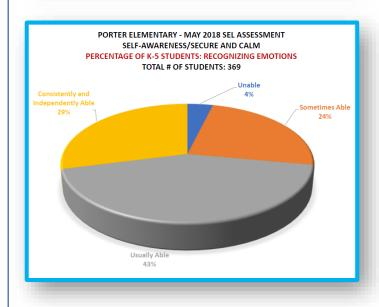


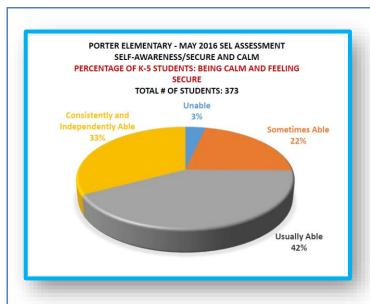


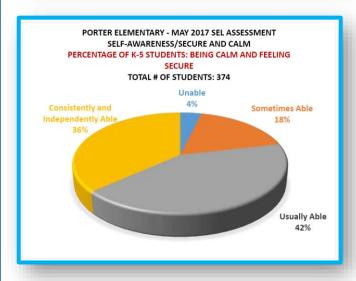


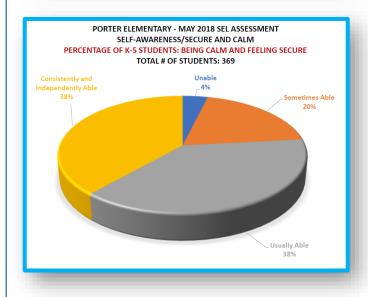


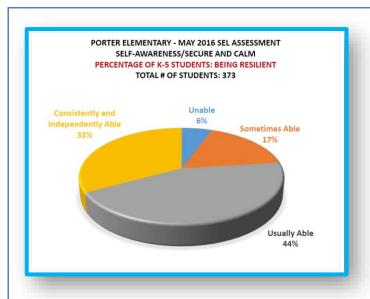


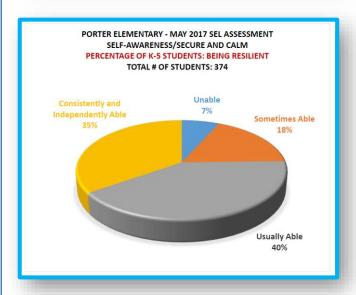


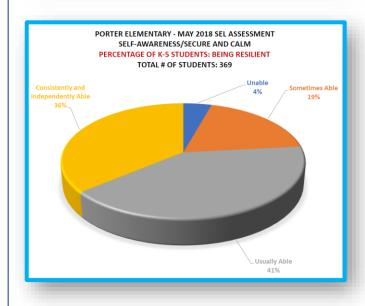












Porter Street Elementary Action Plan for Learning

We have handed in our CABTJ hardcopy data to Learning Services to inout into MyEduc – we will include our 2017-2018 data once it is received.

Literacy Data (2014/2015 - 2017/2018)

Classroom Assessment

Report for: Porter Street Elementary School

Kindergarten Oral Language, Shared Reading and Viewing and Writing 2016/2017 - Participation rate: 100%

at each level

	Beginning	Emerging	Developing	Applying
All Students	1	19	41	1
Female	1	7	27	-
Male	-	12	14	1
Aboriginal	-	-	-	-
EAL	1	4	7	-

n=62; Aboriginal n=0; EAL n=12

Note: All Students includes EAL and Aboriginal students

Kindergarten Oral Language, Shared Reading and Viewing and Writing 2015/2016 - Participation rate: 100%

at each level

	Beginning	Emerging	Developing	Applying
All Students	8	22	31	3
Female	4	8	21	1
Male	4	14	10	2
Aboriginal	MSK	MSK	MSK	MSK
EAL	6	6	1	-

n=64; Aboriginal n=2; EAL n=13

Note: All Students includes EAL and Aboriginal students

Kindergarten Oral Language, Shared Reading and Viewing and Writing 2014/2015 - Participation rate: 100%

at each level

	Beginning	Emerging	Developing	Applying
All Students	7	19	33	2
Female	4	14	11	1
Male	3	5	22	1
Aboriginal	MSK	MSK	MSK	MSK
EAL	4	2	2	-

n=61; Aboriginal n=2; EAL n=8

Grade 1 Reading

2016/2017 - Participation rate: 102%

at each level

	Not Yet Meeting	Meets (Minimal Level)	Fully Meeting	Exceeding
All Students	10	15	30	6
Female	2	11	16	3
Male	8	4	14	3
Aboriginal	MSK	MSK	MSK	MSK
EAL	4	2	2	-

n=61; Aboriginal n=1; EAL n=8

Note: All Students includes EAL and Aboriginal students

Grade 1 Reading

2015/2016 - Participation rate: 100%

at each level

	Not Yet Meeting	Meets (Minimal Level)	Fully Meeting	Exceeding
All Students	11	14	30	11
Female	4	7	14	3
Male	7	7	16	8
Aboriginal	MSK	MSK	MSK	MSK
EAL	3	1	1	-

n=66; Aboriginal n=4; EAL n=5

Note: All Students includes EAL and Aboriginal students

Grade 1 Reading

2014/2015 - Participation rate: 100%

at each level

	Not Yet Meeting	Meets (Minimal Level)	Fully Meeting	Exceeding
All Students	10	9	32	12
Female	7	2	16	7
Male	3	7	16	5
Aboriginal	1	-	4	1
EAL	6	1	4	-

n=63; Aboriginal n=6; EAL n=11

Grade 2 Writing

2016/2017 - Participation rate: 133% (89 Tested - 67 Students)

at each level

	Not Yet Meeting	Meets (Minimal Level)	Fully Meeting	Exceeding
All Students	15	29	38	7
Female	6	15	18	2
Male	9	14	20	5
Aboriginal	-	3	3	-
EAL	4	-	2	-

n=89; Aboriginal n=6; EAL n=6

Note: All Students includes EAL and Aboriginal students

Grade 2 Writing

2015/2016 - Participation rate: 81%

at each level

	Not Yet Meeting	Meets (Minimal Level)	Fully Meeting	Exceeding
All Students	10	9	28	4
Female	6	4	17	3
Male	4	5	11	1
Aboriginal	1	2	4	-
EAL	1	2	1	1

n=51; Aboriginal n=7; EAL n=5

Note: All Students includes EAL and Aboriginal students

Grade 2 Writing

2014/2015 - Participation rate: 102% (59 Assessed – 58 Students)

at each level

	Not Yet Meeting	Meets (Minimal Level)	Fully Meeting	Exceeding
All Students	10	15	27	7
Female	4	6	19	4
Male	6	9	8	3
Aboriginal	MSK	MSK	MSK	MSK
EAL	2	1	3	-

n=59; Aboriginal n=1; EAL n=6

Grade 3 Reading

2016/2017 - Participation rate: 100%

at each level

	Not Yet Meeting	Meets (Minimal Level)	Fully Meeting	Exceeding
All Students	7	18	23	11
Female	2	7	15	7
Male	5	11	8	4
Aboriginal	1	2	1	1
EAL	MSK	MSK	MSK	MSK

n=59; Aboriginal n=5; EAL n=3

Note: All Students includes EAL and Aboriginal students

Grade 3 Reading

2015/2016 - Participation rate: 60%

at each level

	Not Yet Meeting	Meets (Minimal Level)	Fully Meeting	Exceeding
All Students	-	5	16	14
Female	-	2	9	8
Male	-	3	7	6
Aboriginal	MSK	MSK	MSK	MSK
EAL	MSK	MSK	MSK	MSK

n=35; Aboriginal n=1; EAL n=0

Note: All Students includes EAL and Aboriginal students

Grade 3 Reading

2014/2015 - Participation rate: 100%

at each level

	Not Yet Meeting	Meets (Minimal Level)	Fully Meeting	Exceeding
All Students	3	17	32	10
Female	-	8	13	5
Male	3	9	19	5
Aboriginal	MSK	MSK	MSK	MSK
EAL	1	3	4	-

n=62; Aboriginal n=4; EAL n=8

Grade 3 Solving Problems in Peaceful Ways

2016/2017 - Participation rate: 100%

at each level

	Not Yet Meeting	Meets (Minimal Level)	Fully Meeting	Exceeding
All Students	2	17	32	8
Female	-	7	19	5
Male	2	10	13	3
Aboriginal	-	1	4	-
EAL	MSK	MSK	MSK	MSK

n=59; Aboriginal n=5; EAL n=4

Note: All Students includes EAL and Aboriginal students

Grade 3 Solving Problems in Peaceful Ways

2015/2016 - Participation rate: 71%

at each level

	Not Yet Meeting	Meets (Minimal Level)	Fully Meeting	Exceeding
All Students	2	3	28	8
Female	-	-	20	6
Male	2	3	8	2
Aboriginal	MSK	MSK	MSK	MSK
EAL	MSK	MSK	MSK	MSK

n=41; Aboriginal n=2; EAL n=4

Note: All Students includes EAL and Aboriginal students

Grade 3 Solving Problems in Peaceful Ways

2014/2015 - Participation rate: 100%

at each level

	Not Yet Meeting	Meets (Minimal Level)	Fully Meeting	Exceeding
All Students	3	15	38	6
Female	-	5	16	4
Male	3	10	22	2
Aboriginal	MSK	MSK	MSK	MSK
EAL	-	2	3	-

n=62; Aboriginal n=4; EAL n=5

Grade 5 Mathematics

2016/2017 - Participation rate: 74%

at each level

	Not Yet Meeting	Meets (Minimal Level)	Fully Meeting	Exceeding
All Students	4	16	24	7
Female	3	8	9	3
Male	1	8	15	4
Aboriginal	MSK	MSK	MSK	MSK
EAL	MSK	MSK	MSK	MSK

n=51; Aboriginal n=1; EAL n=1

Note: All Students includes EAL and Aboriginal students

Grade 5 Mathematics

2015/2016 - Participation rate: 100%

at each level

	Not Yet Meeting	Meets (Minimal Level)	Fully Meeting	Exceeding
All Students	2	11	33	11
Female	1	6	20	4
Male	1	5	13	7
Aboriginal	MSK	MSK	MSK	MSK
EAL	MSK	MSK	MSK	MSK

n=57; Aboriginal n=3; EAL n=1

Note: All Students includes EAL and Aboriginal students

Grade 5 Mathematics

2014/2015 - Participation rate: 100%

at each level

	Not Yet Meeting	Meets (Minimal Level)	Fully Meeting	Exceeding
All Students	3	19	32	12
Female	1	14	19	7
Male	2	5	13	5
Aboriginal	-	2	1	2
EAL	MSK	MSK	MSK	MSK

n=66; Aboriginal n=5; EAL n=1

Porter Street Elementary Action Plan for Learning Literacy Data - May 2018

School Assessment

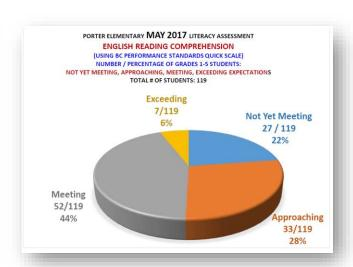
Porter Street and SD43 (Coquitlam) District Literacy Belief:

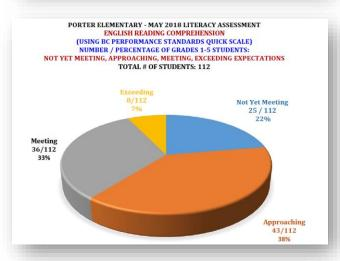
Valuing teachers' judgments, while at the same time, providing the support and opportunities for learning is an effective and lasting approach; it increases capacity and changes practice

ENGLISH

Reading Comprehension Analysis & Summary of Progress of our English Grade 1 – 5 students:







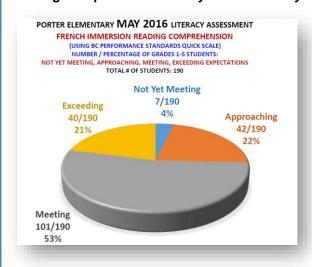
ENGLISH ALL Gr 1-5 students	May 2015	May 2016	May 2017	May 2018	% increase (+) decrease (-) over last year
Approaching or better	97/117=83%	89/119=75%	92/119=77%	87/112=78%	+1%
Meeting or better	68/117=58%	56/119=47%	59/119=50%	44/112=40%	-10%

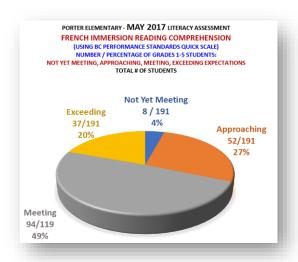
ENGLISH FEMALE	May 2015	May 2016	May 2017	May 2018	% increase (+) decrease (-) over last year
Approaching or better	53/64=83%	44/57=77%	41/49=87%	41/50=82%	-5%
Meeting or better	39/64=61%	32/57=56%	24/49=49%	22/50=44%	-5%

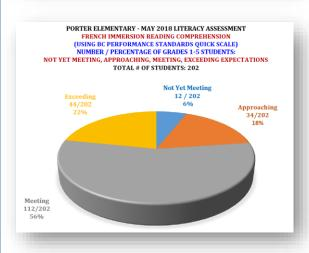
ENGLISH MALE	May 2015	May 2016	May 2017	May 2018	% increase (+) decrease (-) over last year
Approaching or better	44/53=83%	45/62=73%	51/70=73%	46/62=68%	-5%
Meeting or better	29/53=55%	24/62=39%	35/70=50%	22/62=36%	-14%

FRENCH IMMERSION

Reading Comprehension Analysis & Summary of Progress of our French Immersion Grade 1 – 5 students:







French Immersion ALL Gr 1-5 students	May 2015	May 2016	May 2017	May 2018	% increase (+) decrease (-) over last year
Approaching or better	195/197=98%	183/190=96%	183/191=96%	190/202=94%	-2%
Meeting or better	160/197=81%	141/190=74%	141/191=74%	156/202=77%	+3%

French Immersion FEMALE	May 2015	May 2016	May 2017	May 2018	% increase (+) decrease (-) over last year
Approaching or better	101/103=98%	93/98=95%	93/97=96%	109/112=97%	+1%
Meeting or better	86/103=84%	74/98=76%	70/97=72=%	93/112=83%	+11%

French Immersion MALE	May 2015	May 2016	May 2017	May 2018	% increase (+) decrease (-) over last year
Approaching or better	90/91=99%	90/92=98%	91/94=97%	81/90=90%	-7%
Meeting or better	73/91=80%	67/92=73%	62/94=66%	63/90=70%	+4%

Signatures

School Name:	School Goal:	School Year:
Porter	Social Emotional Learning	2018-2019

Title	Name	Signature
Principal	Derek Passaglia	Janasi
Assistant Superintendent	Carey Chute	Caren Cheol
hazaran nanan aran nanan n	Extra transfer of the state of	7-